RusAutomation

Radar sensor



Model Number

RaDec-M

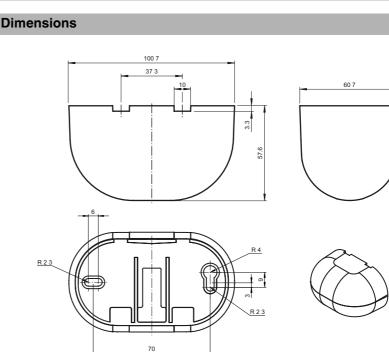
Radar sensor

Features

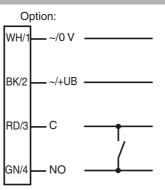
- Standard radar motion sensor with basic functionality
- Reliable detection of people and vehicles
- Simplest adjustement of the sensing range
- Wide range of sensitivity adjustment
- Wall and ceiling mountable

Product information

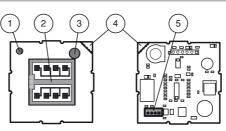
The RaDec series are affordable microwave motion sensors that combine all the key requirements of door manufacturers in a compact, stylish device that is both user-friendly and easy to install. An integrated microprocessor with 24 GHz microwave technology ensures high reliability even under difficult conditions. The sensor also offers two adjustable sensing areas, different operating modes, an installation height of 4 m, and operates in a temperature range of -20° C to $+60^{\circ}$ C.



Electrical connection



Indicators/operating means



1	LED red
2	Antenna
3	Potentiometer
4	Predetermined breakaway tab (Relay sw tching mode)
5	Connector

Technical data

Technical uala		
General specifications		
Sensing range		broad: 2000x 4500 mm (DxW) at 2200 mm mounting height and 30° tilt angle narrow: 4500x 2000 mm (DxW) at 2200 mm mounting height and 30° tilt angle
Function principle		Microwave module
Detection speed		min. 0.1 m/s
Setting angle		0 90 ° in 5 ° increments
Operating frequency		24.15 24.25 GHz K-Band
Operating mode		Radar motion sensor
Transmitter radiated power (EIRP)		< 20 dBm
Functional safety related parame	eters	
MTTFd		970 a
Mission Time (T _M)		20 a
Diagnostic Coverage (DC)		0 %
Indicators/operating means		
Function indicator		LED red
Control elements		potentiometer
Control elements		sensitivity adjustment
Electrical specifications		
Operating voltage	UB	12 36 V DC , 12 28 V AC
No-load supply current	I ₀	≤ 50 mA at 24 V DC
Power consumption P ₀		≤ 1.7 W
Output	-	
Switching type		NO/NC
Signal output		relay
Switching voltage		max. 48 V AC / 48 V DC
Switching current		max. 0.5 A AC / 1 A DC
Switching power		max. 24 W / 60 VA
De-energized delay	toff	0.5 s
Directive conformity	011	
Radio and telecommunication terr equipment	ninal	
Directive 2014/53/EU		yes This device can be used in all countries within the European Union. Use in North America is not permitted. In other coun- tries, all applicable national regulations must be observed.
Ambient conditions		
Operating temperature		-20 60 °C (-4 140 °F)
Storage temperature		-30 70 °C (-22 158 °F)
Relative humidity		max. 90 % non-condensing
Mechanical specifications		
Mounting height		max. 4000 mm
Degree of protection		IP54
Connection		Connecting cable 2.5 m included with delivery
Material		
Housing		black polycarbonate (PC)
Mass		130 g
Dimensions		101 mm x 60 mm x 59 mm
Suitable series		
Series		RaDec
Approvals and certificates		
EAC conformity		TB CU 020/2011

Functional principle

EAC conformity

Microwave sensors are microwave scanners that use the principle of the Doppler radar. The most important requirement for microwave detection is that the object to be detected is moving. Some applications include controlling automatic and industrial doors.

TR CU 020/2011

The microwave sensors emit microwaves of a defined frequency in order to detect people and large objects moving at speeds between 100 mm/sec and 5 m/sec. Stationary people or objects are not detected. Based on the latest 24 GHz technology with integrated microprocessor control, these sensors provide a high degree of reliability even in difficult operating conditions. The 24 GHz frequency, known as the 'K-band,' is reserved by CETECOM for this application area worldwide.

Typical applications

- Opening impulse sensors for automatic doors and industrial doors
- Monitoring approach areas to elevators
- Motion sensors for people and objects
- Impulse sensors for escalators

Detection area



Accessories

RaDec Weather Cap Weather hood for radar sensors series RaDec

RMS/RaDec Ceiling Kit wh

Ceiling mount kit for radar sensors in the RMS and RaDec Series

Other suitable accessories can be found at www.pepperl-fuchs.com

Sensing Range

A narrower or wider sensing area can be achieved with turning the plug-in antenna.

Wide:



Narrow:



Mounting height 2200 mm / tilt angle 30° Antenna position:



Mounting height 2200 mm / tilt angle 30° Antenna position:



The detection field can be swivelled in 10 steps from 0° ... 90°.

Sensitivity Settings

The sensitivity potentiometer can be used to adjust the size of the detection field.



Release date: 2019-01-30 15 58 Date of issue: 2019-01-30 214959_eng.xml