



Signal Conditioners for Position Measurement

Series MUP400




Special features

- computer controlled interface module for position sensors
- simple teach-in function to adapt to the travel of the connected potentiometer
- over/underflow signaling of learned range
- high measuring rate up to 7.5 kHz
- 24 bit Sigma-Delta-AC converter
- available with electrical isolation (DC/DC transformer) as an option
- standardized output signals 0... 10 V
- 4... 20 mA
- outstanding linearity
- extremely low temperature drift - 20 ppm/K
- designed for standard DIN EN 50022 mounting rail fixture

Computer controlled signal transformer for potentiometric input signals to be converted to standardized voltage or current signals. The signal conditioner supplies the potentiometric sensors with a highly stable constant voltage. The wiper signal is sampled without load via a high-resistance input stage and transformed into a proportional standardized output signal.

The adjustment of the desired output signal (current or voltage, switchable) is done easily by a teach-in procedure using only 2 buttons on the front panel of the device. The input span can be limited down to 80 % of the total input range. This permits standardized output signals to be adjusted if the maximum travel or angle of the sensor is not completely utilized.

The electronic circuitry is accommodated in a plastic housing designed for mounting to a standard DIN EN 50022 mounting rail. The wide operating voltage range allows use of unstabilized direct voltage sources. High-grade DC/DC transformers are used in the models with electrically isolated supply voltage and signal conditioning. The excellent linearity and temperature drift characteristics of the MUP400 ensure optimum electrical implementation of potentiometers. By locating the MUP400 physically close to the potentiometer, reliable and interferencefree transmission of the position signal is guaranteed, even over long transmission distances.





74 mm

Installation to DIN rail of 35 mm width

| Mechanical data | | |
|-------------------------|--|-----------------|
| Dimensions | 90.5 x 79 x 25 | mm |
| Terminals | connector terminal board, 1.5 (AWG 14) | mm ² |
| Rail mounting | 35 (DIN EN 50022) | mm |
| Housing material | PA66, incombustible UL94V-0, green | |
| Electrical data | | |
| Supply voltage | 1830 | VDC |
| Power dissipation | max. 2.5 | W |
| Accuracy | ±0.01 or range + 1 digit | % |
| Temperature coefficient | (max.) 20 | ppm |
| Functions | Teach-In | |
| Response time | 0.2 | ms |
| Outputs | selectable 010 V or 420 mA (burden load max. 500 Ohm) | |
| Stabilization period | 15 minutes after switch on | |
| Resolution teach-In | 16 | bit |
| Environmental data | | |
| Protection class | housing IP20 | |
| Temperature range | working 060 | °C |
| | storage -10+85 | °C |
| EMC | EN 61326-1 | |
| Electrical safety | EN 61010-1, A2 | |

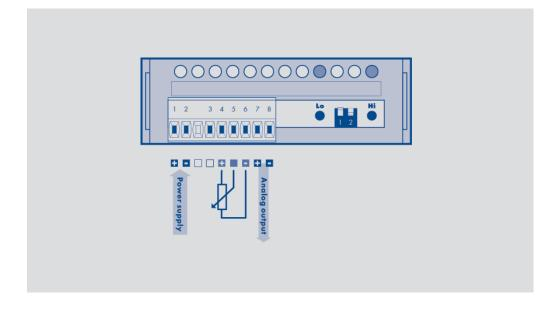
Novotechnik Messwertaufnehmer OHG

Postfach 4220 73745 Ostfildern (Ruit) Horbstraße 12 73760 Ostfildern (Ruit)

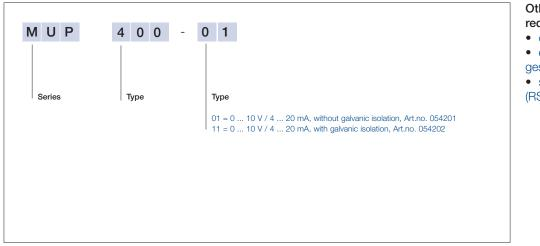
Tel. +49 (0) 711/4489-0 Fax +49 (0) 711/4489-150 info@novotechnik.de www.novotechnik.de

© 07/2009 Art.-Nr.: 062 765 Printed in Germany

Connection diagram



Order designation



Other configurations on request:

- other output signals
- extended adjustment ranges

• serial digital interface (RS485)

Subject to changes