



Rotary Sensor potentiometric Heavy-duty

Series IPX 7900



Special features

- exceptionally durable design for extreme environmental conditions
- salt spray resistant stainless steel shaft and anozized aluminum housing
- very good linearity to 0.02%
- repeatability 0.007°
- sealed to IP69k (w/cable output
- temperature range -40 to 120°C
- high lifetime >100 million movements, even under high vibration environments
- fully redundant version with 2 separate connections, fulfills SIL3 per IEC61508
- no mechanical rotation limit
- angle ranges 120°, 200° or 350° in one or two channel versions

The IPX7900 was developed for measuring the steering angle in electro-hydraulic steering systems. It offers reliable operation in mobile applications, under extreme environmental conditions.

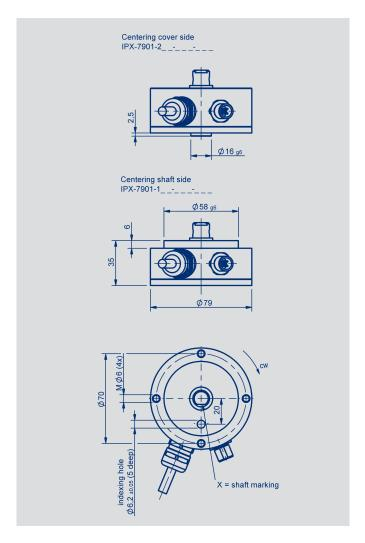
It uses Novotechnik's highlyregarded conductive plastic potentiometer technology, with damped precious metal wiper.

An anodizded aluminum housing and a stainless steel shaft with double ball bearing provide an extremely strong housing.

High shaft load specifications allow the use of lever arms (see options) or other couplings.

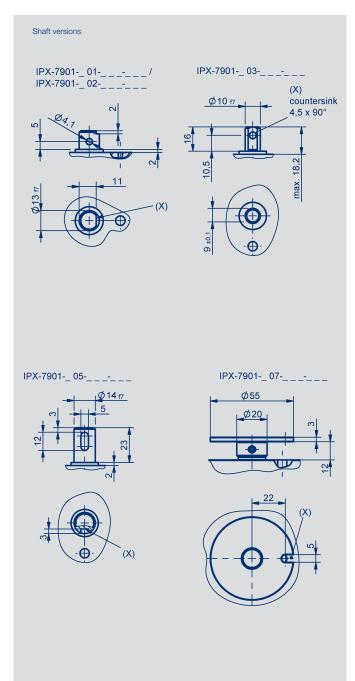
The housing can be centered by a 58 mm centering diameter on the shaft side or optionally by a 16 mm diameter in the cover.

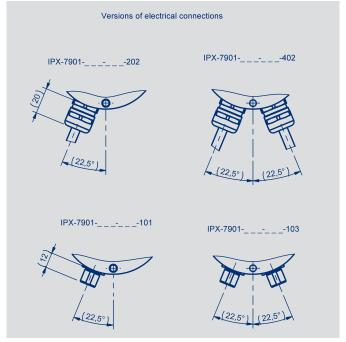
An optional POM plastic shaft is available for enhanced isolation requirements.

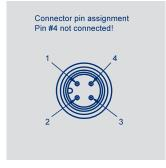


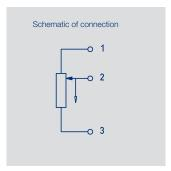
Description					
Housing	anodized aluminium; salt spray resistant				
Shaft	stainless steel (1.4305)				
Bearing	double ball bearings				
Resistance element	conductive plastic				
Wiper	precious metal multifinger wiper				
Electrical connections	cable output with PG screw or M12 plug				









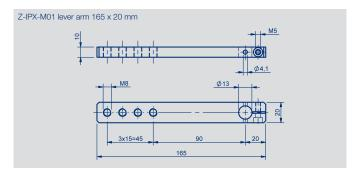


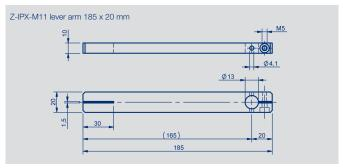
Connection assignment	Connector output		Cable output	
	not redundant Pin-No.	redundant Pin-No.	not redundant Wire marking	redundant Wire marking
Connection 1/1	S1/1	S1/ 1	K1/ "1"	K1/ "1"
Connection 1/2	S1/2	S1/2	K1/ GN/YE	K1/ GN/YE
Connection 1/3	S1/3	S1/3	K1/ "2"	K1/ "2"
Connection 2/1	-	S2/ 1	-	K2/ "1"
Connection 2/2	-	S2/ 2	-	K2/ GN/YE
Connection 2/3	-	S2/3	-	K2/ "2"

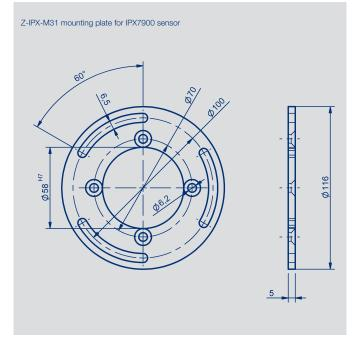
S1 = connector No. 1, S2 = connector No. 2, K1 = cable output No. 1, K2 = cable output No. 2



Electrical range	120 ±2	200 ±2	350 ±2	0
Nominal resistance	2	2	5	kΩ
Resistance tolerance	± 15			%
Repeatability	0.002 (0.007°)			%
Temperature coefficient of the output to applied voltage ratio	typ. 10	ppm/K		
Independent linearity	< ±0.2	< ±0.1	< ±0.1	%
Max. permissible applied voltage	42	V		
Recommended operating wiper current	< 10	μΑ		
Max. allowed wiper current in case of malfunction	10	mA		
Insulation resistance (500 VDC, 1 bar, 2 s)	> 100	ΜΩ		
Dielectric strength (50 Hz, 2 s, 1 bar, 500 VAC)	≤ 1000 with POM-s	V RMS V RMS		
Mechanical Data				
Dimensions	see drawing			
Mounting	4 screws M6 or M5 (depends on mounting style)			
Mechanical travel	360 contino	۰		
Permitted shaft load (static or dynamic force)	300 (axial),	N		
Operating torque max.	4	Ncm		
Maximum operational speed	50	RPM		
Weight approx.	0.5	kg		
Environmental Data				
Temperature range Operation and storage temperature	-40+120 (M12 plug) -40+100 (cable output)			°C °C
Vibration	52000 Amax = 0.75 amax = 5			Hz mm g
Shock	50 11	g ms		
Life time	> 100 x 10 ⁶			movement









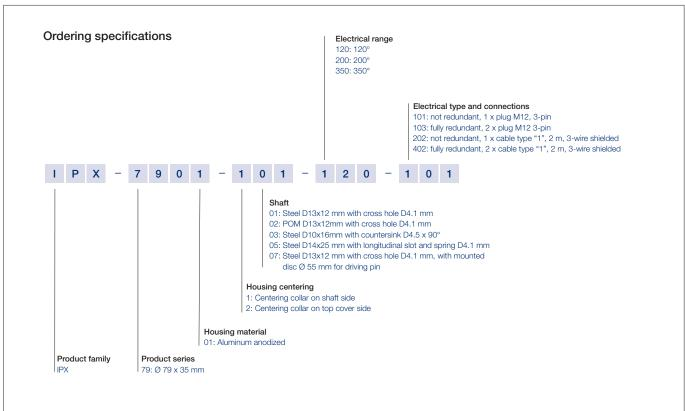
Novotechnik Messwertaufnehmer OHG

Postfach 4220 73745 Ostfildern (Ruit) Horbstraße 12 73760 Ostfildern (Ruit)

Telefon +49 711 4489-0 Telefax +49 711 4489-118 info@novotechnik.de www.novotechnik.de



© 05/2016 Subject to change. Printed in Germany.



Accessories

- Lever arm 165 x 20 mm, Z-IPX-M01, P/N 056501
- Lever arm 185 x 20 mm, Z-IPX-M11, P/N 056502
- Disc Ø 55 mm (mounted ex works, ordering code IPX-7901- _07-____)
 Z-IPX-M21, P/N 056503
- Mounting plate
 Z-IPX-31, P/N 056504

Important

All values given for linearity, lifetime and temperature coefficient are derived with no electrical load on the wiper (I $\leq 1 \mu$ A).