



Doppler Ultrasonic Flow Meter

Series DFX

DESCRIPTION

Two transducer types are available with the DFX meter:

Series DT9 clamp-on, non-intrusive transducer is recommended for use on most pipes constructed from metal or plastic. The DT9 is rated to Type 6 (IP-67) and has the ability to work with temperatures up to 400° F (200° C).

Series DP7 hot-tappable insertion probe transducer is available for installations on pipe systems that do not permit ultrasound penetration. The DP7 transducer inserts into the pipe wall and directly contacts the flowing liquid.

APPLICATIONS

Successful application of Doppler ultrasonic flow meters relies on three physical constraints:

- The liquid flowing within the pipe must contain 100 ppm of useful sonic suspended reflectors. Dissolved solids do not generate reflections and are not relevant.
- A significant portion of the ultrasound energy generated by the transducer must reach the sonic reflectors. In the case of a clamp-on transducer, the ultrasonic transducer must be acoustically coupled to the outside of a pipe (using grease or RTV couplant) and the pipe must permit ultrasound to pass without significant attenuation. Most pipes constructed of solid, homogenous materials meet this qualification. Pipes that cause application difficulty include concrete pressure pipes, woodstave pipes, Teflon*-lined pipes and fiberglass reinforced pipes. Pipes that do not readily pass ultrasound are candidates for the DP7 insertion probe transducer.
- The pipe must be completely filled with liquid when measurements are made. The DFX microprocessor assumes that the pipe is completely full when it calculates flow rate. Use on partially-filled pipes may result in inaccurate readings.

BENEFITS

- Minimal installation time: the DFX may be installed and fully operational within minutes. For most homogeneous pipe materials, there is no need to break into pipelines.
- Minimal material costs: clamp-on sensor eliminates the need for in-line flanges, pipe fittings, strainers or filters.
- Reduced down-time: installation may be performed on full pipes and active systems. There is no need to shut down the process for installation or maintenance.
- Lower maintenance costs: with no moving parts, there is nothing on the DFX to wear down.



OPERATION

The DFX flow meter operates by transmitting ultrasonic sound from its transmitting transducer through the pipe wall or from the probe tip into the flowing liquid. Each transducer and probe tip contains piezoelectric crystals to transmit this signal. The sound will be reflected by useful sonic reflectors suspended within the liquid and recorded by the receiving transducer (see *Figure 1*). If the reflectors are moving within the sound transmission path, sound waves will be reflected at a frequency shifted (Doppler shift) from the transmitted frequency. The difference between the reflected frequencies and transmitted frequencies is directly proportional to the speed of the sonic reflectors, resulting in a liquid flow rate that is converted to various user defined measuring units.

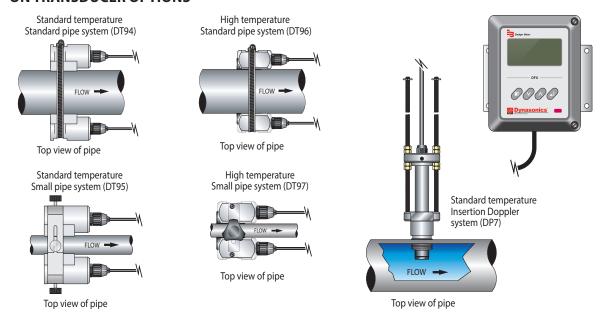


Figure 1: DFX operation

FEATURES

- Non-intrusive, clamp-on transducers for most pipes from 0.25 in. (6 mm) and above.
- Wide velocity range: 0.15...30 fps (0.0...9 mps).
- Flexibility: with automatic gain control and in-field linearization, the DFX will adapt to a wide variety of applications.
- Hot-tappable Insertion probe transducer available for concrete, FRP/GRP or woodstave pipes.

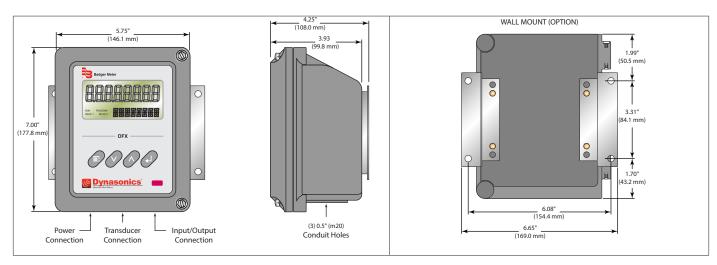
CLAMP-ON TRANSDUCER OPTIONS

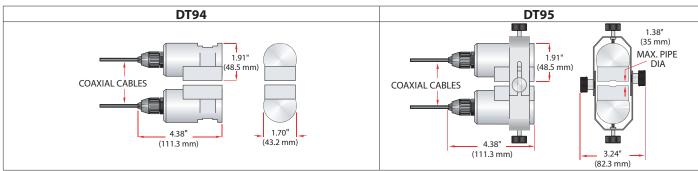


SPECIFICATIONS

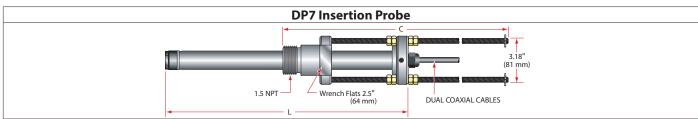
Velocity Range	0.1530 fps (0.059 mps)				
Accuracy	±2% full scale, over calibrated span				
Liquid Types	Liquids containing a minimum of 100 ppm of useful sonic suspended reflectors greater than 35 micron size, and at least 25% of the overall particle volume is larger than 100 microns				
Monitor Enclosure	NEMA 4X (IP 66), polycarbonate, stainless steel, brass, plated-steel mounting brackets 7.00" H \times 5.75" W \times 3.88" D (178 mm \times 146 mm \times 99 mm)				
Power Supply	115/100/230V AC 50/60 Hz ±15% @ 17V A max; 1228V DC @ 7V A max				
Display	2-line × 8 character LCD; LED backlighting; 8-digit rate, 8-digit total (resettable)				
Units	User configured: Feet, US gallons, ft³, Mil-gal, meters, liters, Mil-ft³, m³, Mil-liters, acre-feet, oil barrels (42 US gallons), liquid barrel (32.5 US gallons), lb, Kg				
Rate Interval	Second, minute, hour, day. Totalizer exponent: E-2 to E+6 (x 1/100 to x 1,000,000)				
Response Time	User selectable: 660 seconds				
Output Options	4-20 mA		800 ohms max, internal or external power supply, 12-bit resolution		
	Optically Isolated Dual Relay		Independently configured; Form C, 200V AC @ 0.5 A resistive; rate alarm, totalizer pulse, error		
	Rate Pulse	500 mV AC	2500 Hz max, 12-bit resolution, 500 mV AC into 2 K Ohm minimum;		
		Open collector	2500 Hz max, 1 A at 100 V max		
Multiple Meters	Synchronization provision included—utilized for multiple meter, single pipe/manifold system. Up to four meters may be interconnected, up to 100 feet (30 meters) apart				
Keypad	4-key, tactile				
Ambient Conditions	-40185° F (-4085° C); 095% relative humidity (non-condensing)				
Approvals	(Std.) General Safety US and Canada. Certified to UL 61010-1 and CSA C22.2 No. 61010-1; compliant with EMC directive 2004/108/EC				
Transducer Type	Compression-mode Ultrasonic; 625 kHz				
Construction	Standard Clamp-On		Type 6* (IP 67) –40194° F (–4090° C) CPVC, Ultem®, Nylon, PVC (Cable Jacket), Aluminum (small pipe) *Depth of 1 meter for 30 minutes		
	High Temp Clamp-On		NEMA 4 (IP 65) –40400° F (–40204° C) Vespel®, Anodized Aluminum, Nickel- plated brass, Teflon® (Cable Jacket)		
	Doppler Probe		Type 6* (IP 67) –40210° F (–4099° C); 700 PSI (48 Bar) max. 316 Stainless Steel, Ultem®, Viton®, Nylon, PVC (Cable Jacket) *Depth of 1 meter for 30 minutes		
	Optional Flexible Armored Conduit		Zinc-plated steel, PVC		
Pipe Sizes	Standard Clamp-On Transducers		1 inch (25 mm) and above		
	Small Pipe Clamp-On Transducers		0.251 inch (625 mm)		
Cable Length	Probe Transducers		4120 inch (1013050 mm)		
	Standard Lengths		20, 50 and 100 foot (6.1, 15 and 30 meter), 78 Ohm twinax cable		
	Optional Lengths		To 990 feet (297 meters), 75 Ohm RG59 cable		

DIMENSIONS





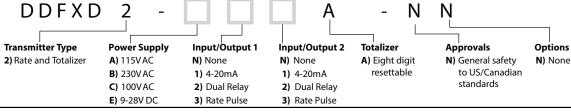




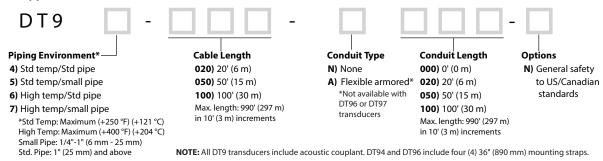
Model	Dimension L	Dimension C
DP71	9.50 in. (241 mm)	11.31 in. (287 mm)
DP72	19.50 in. (495 mm)	21.31 in. (541 mm)
DP73	29.50 in. (749 mm)	31.31 in. (795 mm)
DP74	39.50 in. (1003 mm)	41.31 in (1049 mm)
DP75	49.50 in. (1257 mm)	51.31 in. (1303 mm)

PART NUMBER CONSTRUCTION

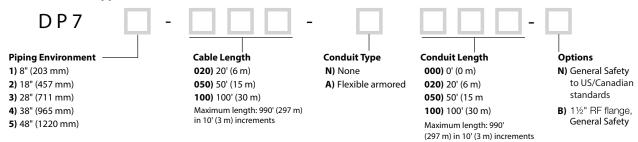
DDFX Digital Doppler Ultrasonic Flow Transmitter



DT9 Doppler Ultrasonic Transducer Set



DP7 Insertion Doppler Probe



$\textbf{NOTE:} \ All \ DP7 \ insertion \ probes \ include \ a seal fitting \ for \ mounting \ in \ 1-1/2" \ pipe.$

DP7 Parts List

Description	Part Number			
Bronze Isolation Valve Kit, 1-1/2 Inch NPT	D030-1006-001			
316 SS Isolation Valve Kit, 1-1/2 Inch NPT	D030-1006-002			
Portable Insertion Crank				
18 Inches (457 Millimeters)	DPC-2			
28 Inches (711 Millimeters)	DPC-3			
38 Inches (965 Millimeters)	DPC-4			
48 Inches (1220 Millimeters)	DPC-5			