




NOVOPAD Position Transducers with return spring up to 100 mm non-contacting Series LS1 with analog interface





Special features

- long life up to 100 Mio. movements, depending on application
- compact profile design 18x18 mm
- double-sided supported actuating rod
- compatible to standard probe tips
- resolution 0.05 % or 0.1 %
- outstanding linearity ±0.15 %
- Standard output signals current or voltage
- Teach-In via push-buttons with status LED
- insensitive to magnetic fields
- cable or connector version available

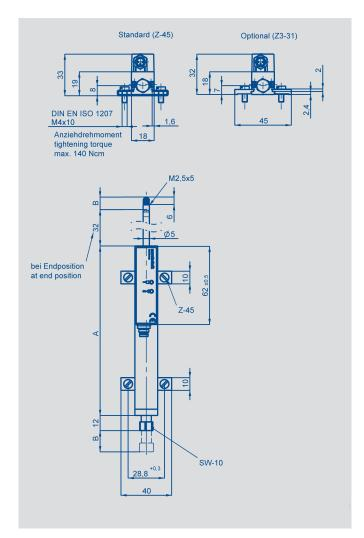
Position transducer with NOVOPAD non-contacting inductive measurement principle on printed circuit board basis – with internal return spring - for direct, accurate measurement of travel in display- or feedback applications.

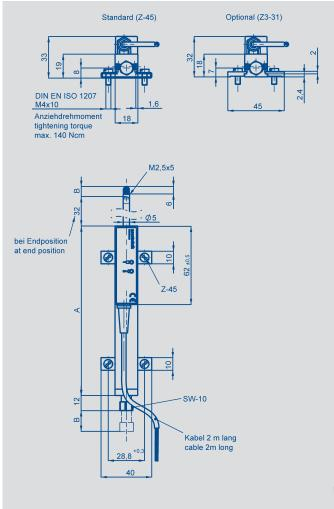
The actuating rod is supported on both ends by slide bearings, allowing high lateral forces on the tip of the rod. The robustness and the compact housing design make the LS1 a reliable solution for the industrial environment. The design of the rear end stop nut on the actuating rod simplifies the connection of acutators like pneumatic cylinders and solenoids.

The integrated signal processor with Teach-In function provides an absolute and proportional current or voltage output signal.

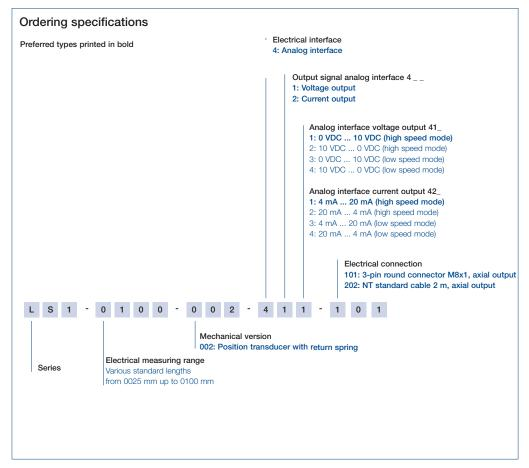
The non-contacting sensors are maintenance and wearfree and convince with an optimal reproducibility, resolution and linearity. The sensor can be exchanged without recalibration. Magnetic fields do not have any effect on the signal measurement.

Description				
Housing	Aluminium, anodized			
Mounting	adjustable clamps			
Actuating rod	stainless steel, AISI 303, with anti-twist safeguard, intern. thread M2.5x6			
Probe tip	stainless steel with external thread M2.5 and pressed-in hardened metal ball			
Bearings	both ends in metal-polymer slide bearings			
Measurement principle	NOVOPAD inductive, based on printed circuit board			
Electrical connections	3-pin round connector, shielded, M8 x 1 3-wire PVC-cable, 3 x 0.14 mm², shielded, 2 m length			
Electronic	SMD with ASIC, intergrated			





Type designations	LS1 0025	LS1 0050	LS1 0075	LS1 0100	
Electrical Data					
Electrical measuring range	25	50	75	100	mm
Absolute linearity	≤ ±0.1	≤ ±0.15			% F.S.
olerance of electr. zero point	± 0.5				mm
Dutput signal voltage or current	100.1 VI 420 mA	DC (by load 470 DC (by load 470 (burden $\leq 500 \Omega$ (burden $\leq 500 \Omega$	$k\Omega$) allowed load ()		
nternal resistance of voltage output	120				Ω
Output, short-circuit-proof	against su	pply max 30 \	/DC and GND (p	permanent)	
Jpdate Rate	high speed	d mode ≥ 950; lo	w speed mode	≥ 50	Hz
Repeatability	high speed low speed high speed low speed	mV mV μA μA			
Supply voltage	1630				VDC
Supply voltage ripple	max. 10				% Vss
Power drain without load	< 1				W
Temperature coefficient	≤ 50				ppm/K
Overvoltage protection	< 40 (pern	nanent)			VDC
Polarity protection	up to Uma	ax			VDC
nsulation resistance (500 VDC)	≥ 10				ΜΩ
Mechanical Data					
Body length (dimension A)	63	94.4	134.4	166	+1 mm
Mechanical stroke (dimension B)	30	55	80	105	±1.5 mm
Veight approx.					
vith cable	120	150	180	200	g
vith connector	86	107	132	150	g
Veight actuating rod with puk	25	36	48	57	g
Operating force (horizontal)	≤ 2.5	≤ 2.5	≤ 2.5	≤ 2.5	N
Operating force retracted (horizontal)	≤ 5.0	≤ 5.0	≤ 5.0	≤ 5.0	N
Operating force to end stop	max. 5				N
Deprating frequency max. Maximum permitted tightening torque or fixing screws	18	14	11	10	Hz Ncm
Environmental Data					
Operating temperature range		with connector) with cable			°C °C
Operating humidity range	095 (no	condensation)			%RH
Shock per DIN IEC	100 (11 m	s) (single hit)			g
/ibration per DIN IEC	20 (1020	g			
Protection class	IP 40 DIN				
Adjustment speed max.	5				m/s
Acceleration speed max.	5				g
ife	> 100x10 ⁶	3			movement
ATTF (ISO 13849-1, parts count method, w/o load)	24	years			
CE-Conformity					
Emission	RF noise f				
Noise immunity	Burst EN 6	mmunity EN 610 61000-4-4		lds EN 61000-4-6	



Output connector Cable Connector with cable Signal Code 202 EEM 33-56 /57 /-58 /-59 /-60 /-61 Code 101 Pin 1 GN green BN brown Supply voltage Pin 4 BK black WH white Output signal Pin 3 BN brown BU blue GND

Novotechnik Messwertaufnehmer OHG

Postfach 4220 73745 Ostfildern (Ruit) Horbstraße 12 73760 Ostfildern (Ruit)

Telefon +49 711 44 89-0 Telefax +49 711 44 89-118 info@novotechnik.de www.novotechnik.de



© 05/2012 Subject to changes. Printed in Germany.

Included in delivery

2 mounting clamps Z-45 incl. 4 cylinder screws M4x10, 1 probe tip with pressed-in hardened metall ball

Optional accessories

4 mounting clamps Z3-31 incl. 4 cylinder screws M4x10, Art.No. 059010; PUR-cable with 3-pin female connector, M8 x 1, $3 \times 0.25 \text{ mm}^2$, shielded: 2 m length, EEM 33-56, 5 m length, EEM 33-58, 10 m length, EEM 33-60; PUR-cable with 3-pin female angled connector, M8 x 1, 3 x 0.25 mm², shielded: 2 m length, EEM 33-57, 5 m length, EEM 33-59, 10 m length, EEM 33-61; roller head Z-R50.

On request available

Customized length and electrical connection e.g. cable with connector.